



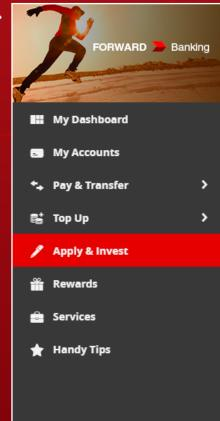
▶ Unit Trust Account Opening

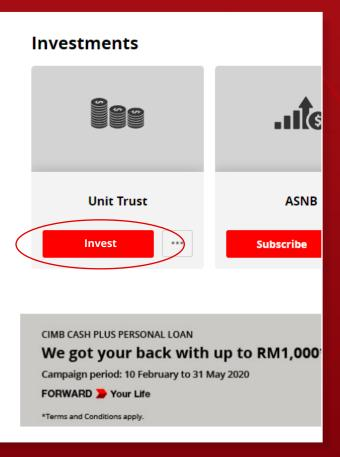
STEP 1

- a. Log in to your Clicks account and click on 'Apply & Invest' on the left panel menu.
- b. On the Unit Trust tile, click on "Invest."



_b. >









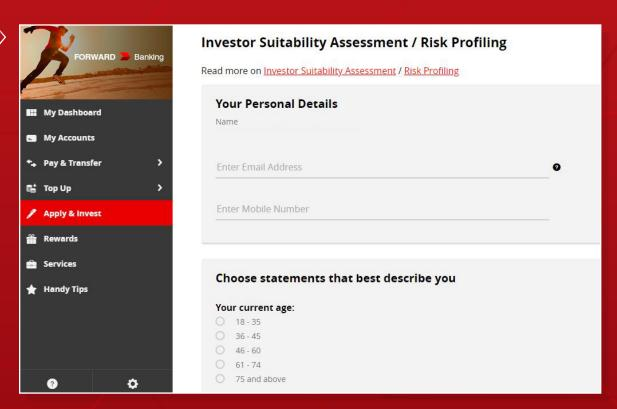
Unit Trust Account Opening

STEP 2

You will be prompted to fill up Investment Suitability Assessment.

a. Answer all the questions to complete your Risk Profiling.

a.)







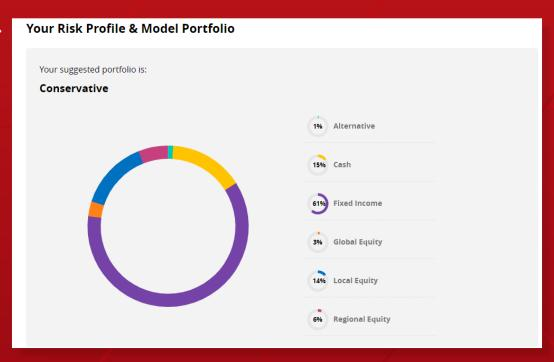
▶ Unit Trust Account Opening

STEP \

You will be prompted to fill up Investment Suitability Assessment.

b. Your Risk Profile will be displayed along with the recommended funds.





Recommended Products					
t Amount		Calculate			
	•	t investment in unit trust differs from f	fund to fund. I	Please refer to	
Proposed (%)	Investment Amount (RM)	Recommended Product Name	Ranking	More Information	Action
1	10.00				
Cash 15	150.00 -	CIMB-PRINCIPAL DEPOSIT FUND	NA	Link to Prospectus	NA
		CIMB ISLAMIC MONEY MARKET F UND	NA	Link to Prospectus	NA
Fixed Income 61	610.00 -	CIMB ISLAMIC SUKUK FUND	NA	Link to Prospectus	NA
		AFFIN HWANG SELECT BOND FU ND - RM CLASS	NA	Link to Prospectus	NA
3	30.00				
	: Amount ial investment & m further information Proposed (%) 1 15	ial investment & minimum subsequen further information. Proposed (%) Investment Amount (RM) 1 10.00 15 150.00	ial investment & minimum subsequent investment in unit trust differs from further information. Proposed (%) Investment Amount (RM) Recommended Product Name 1 10.00 CIMB-PRINCIPAL DEPOSIT FUND CIMB ISLAMIC MONEY MARKET F UND CIMB ISLAMIC SUKUK FUND AFFIN HWANG SELECT BOND FU ND - RM CLASS	Calculate Ital investment & minimum subsequent investment in unit trust differs from fund to fund. If further information. Proposed (%) Investment Amount (RM) Recommended Product Name Ranking 1 10.00 CIMB-PRINCIPAL DEPOSIT FUND NA CIMB ISLAMIC MONEY MARKET F UND CIMB ISLAMIC SUKUK FUND NA AFFIN HWANG SELECT BOND FU ND - RM CLASS NA	Calculate Ital investment & minimum subsequent investment in unit trust differs from fund to fund. Please refer to further information. Proposed (%) Investment Amount (RM) Recommended Product Name Ranking More Information 1 10.00 CIMB-PRINCIPAL DEPOSIT FUND NA Link to Prospectus CIMB ISLAMIC MONEY MARKET F UND CIMB ISLAMIC SUKUK FUND NA Link to Prospectus CIMB ISLAMIC SUKUK FUND NA Link to Prospectus AFFIN HWANG SELECT BOND FU ND - RM CLASS NA Link to Prospectus



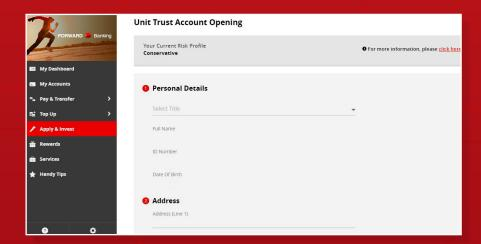


Unit Trust Account Opening

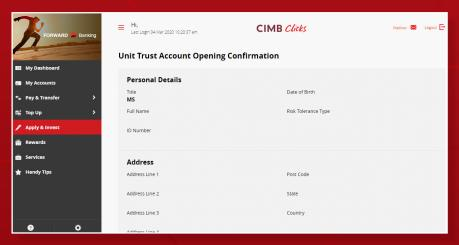
STEP 3

- a. Proceed to fill in your personal details.
- b. Approve the SecureTAC via CIMB Octo to confirm your account.

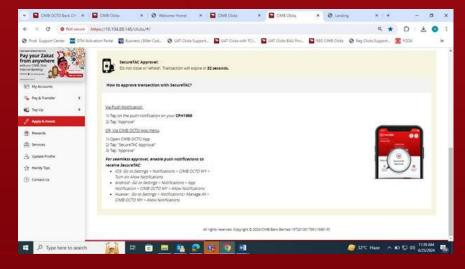












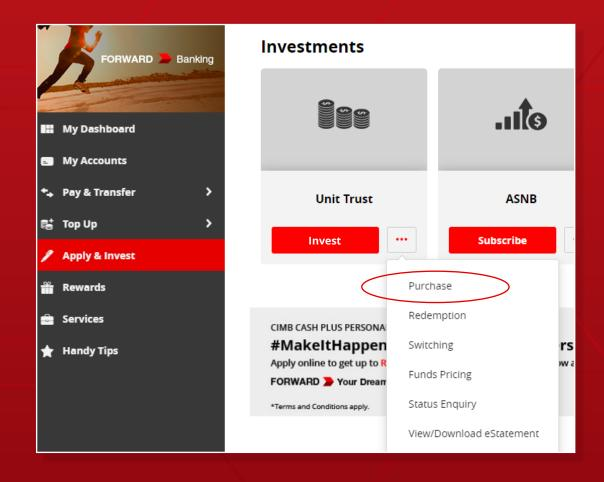




▶ Purchase of Unit Trust

STEP 1

Select 'Purchase' from the dropdown menu ('•••') in the Unit Trust tile.



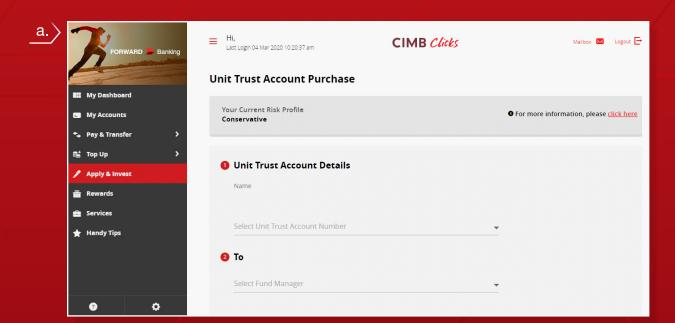




Purchase of Unit Trust

STEP /

- a. Select Unit Trust Account > Select Fund Manager > Select Fund Name
- b. Then, key in the amount you wish to invest.



2 To Fund Manager My Dashboard CIMB WEALTH ADVISORS My Accounts CIMB-PRINCIPAL KLCI-LINKED FUND ← Pay & Transfer 4 Amount Top Up Apply & Invest Minimum Initial Subscription Amount RM 500.00 Rewards Minimum Subsequent Subscription Amount Services RM 200.00 ★ Handy Tips MYR Enter Amount Enter Mobile Number ø



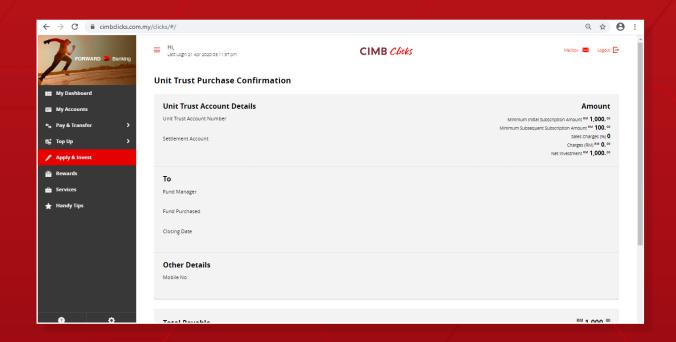


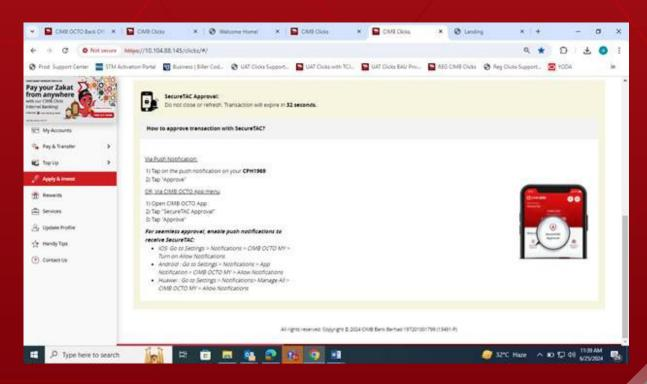
Purchase of Unit Trust

STEP 3

You will be directed to Unit Trust confirmation page with the indication of sales charge and investment amount.

Approve the SecureTAC via CIMB Octo to complete the transaction.









Should you want to check the **status of your investment**, click on the **"Status Enquiry"** from the dropdown menu ('•••') in the Unit Trust tile.

